## -INSTALLATION-INSTRUCTIONS

Aventure

SPÉCIALIS

► LACHUTE PERFORMANCE AXLE BACK ◀

SUBARU FORESTER 2019-2022

# CONGRATULATIONS FOR YOUR NEW LACHUTE PERORMANCE AXLE BACK !

If you have any questions or need assistance during the installation please contact our team. You can find the infomation on the last page.




#### NECESSARY TOOLS


- We recommend the use of a lift

-Ratchet

- 14mm Socket
- 12mm Socket















#### USE INCLUDED BOLTS AND GASKET TO BOLT UP AXLE BACK

4



#### **INSTALLATION COMPLETE!**





\*\*Tighten all the bolts to the manufacturer's specifications with a Torque Wrench\*\*

> Double check your work. and be sure to tighten the nuts with a torque wrench.

Products warnings: https://lpaventure.com/pages/products-warnings

Limited product warranty: https://lpaventure.com/pages/limited-product-warranty

\_ \_ \_ \_ \_



You have completed the installation. Thank you for your interest in our products.

For all requests, information or assistance: Contact our team by phone at 1 (866) 562-1316

We are available Monday to Friday Between 8AM and 5PM (EST).

> Or by email at : SALES@LPAVENTURE.COM WWW.LPAVENTURE.COM

### NOW, ENJOY THE RIDE!